## Fire Summary Report Save vs. Loss Q1-2021

Committee of the Whole – Public Safety May 18, 2021



### Purpose



This presentation is to provide a summary of fire incidents and an overview of fires investigated in the First Quarter of 2021.



### Fire Incidents by NFIRS\* Code (Q1)

#### Fire Incident Totals by Year & Jurisdiction

#### ● City ● FD34 ● Other



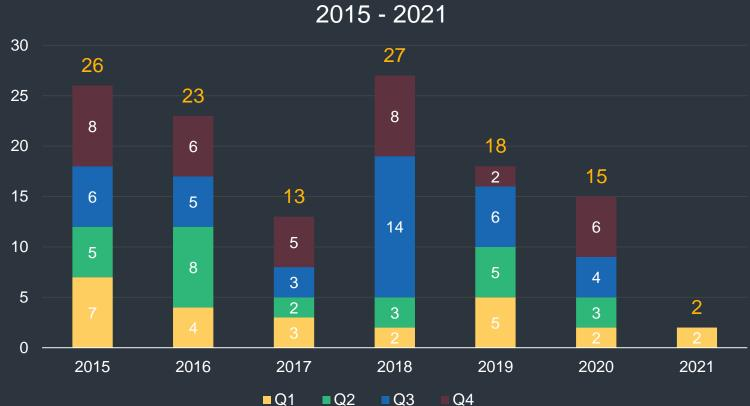
#### Fire Incidents by NFIRS Code & Year

Code	2017	2018	2019	2020	2021
100 - Fire, other	3	7	6	5	5
111 - Building fire	10	16	23	5	6
113 - Cooking fire, confined to container	6	5	2	2	2
114 - Chimney or flue fire, confined to chimney or flue	1	2	1		3
117 - Commercial Compactor fire, confined to rubbish	1				
118 - Trash or rubbish fire, contained		1	1		
130 - Mobile property (vehicle) fire, other			1	1	1
131 - Passenger vehicle fire	6	3	3		3
132 - Road freight or transport vehicle fire				1	
150 - Outside rubbish fire, other		1	3	1	2
151 - Outside rubbish, trash or waste fire	1	3	3		
153 - Construction or demolition landfill fire					1
154 - Dumpster or other outside trash receptacle fire		2	1	3	2
160 - Special outside fire, other			1	1	
162 - Outside equipment fire		1			1
Total	28	41	45	19	26

#### \*National Fire Incident Reporting System

### **Investigated Structure Fires**






Year at a Glance



### **Fire Investigation Summaries**

Car fire inside Parking Structure

- Date: 3/6/2021
- Structure Loss: \$1,000
- Value: \$1,000
- Est. Save: \$0
- Extinguished by Fire Department






### **Fire Investigation Summaries**

Multi-Family Structure

- Date: 3/12/2021
- Structure Loss: \$2,096,000
- Value: \$8,243,000
- Est. Save: \$6,147,000
- Extinguished by Fire Department



# Thank You

### Any Questions?

