Fire Summary Report Save vs. Loss Q4-2020

Public Safety Committee of the Whole February 16, 2021



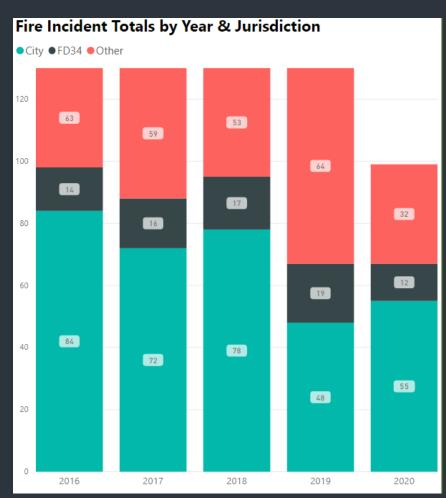


Purpose

This presentation is to provide a summary of fire incidents and an overview of fires investigated in the Fourth Quarter of 2020.



Fire Incidents by NFIRS* Code (Q4)

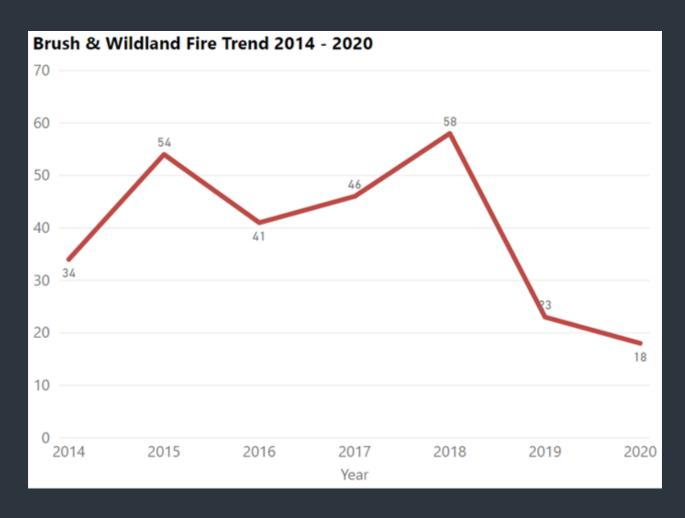


Fire Incidents by NFIRS Code & Year					
Code	2016	2017	2018	2019	2020
100 - Fire, other	27	30	20	27	18
111 - Building fire	66	45	52	55	37
112 - Fires in structure other than in a building		2	2		1
113 - Cooking fire, confined to container	21	21	24	11	15
114 - Chimney or flue fire, confined to chimney or flue	1	5	2	1	2
117 - Commercial Compactor fire, confined to rubbish		1			
118 - Trash or rubbish fire, contained	1		3	2	3
130 - Mobile property (vehicle) fire, other	1		3	1	1
131 - Passenger vehicle fire	11	20	14	10	6
132 - Road freight or transport vehicle fire	1		2	1	1
136 - Self-propelled motor home or recreational vehicle			1		1
137 - Camper or recreational vehicle (RV) fire	2	2			
138 - Off-road vehicle or heavy equipment fire	1				
150 - Outside rubbish fire, other	6	2	2	6	5
151 - Outside rubbish, trash or waste fire	7	5	9	9	7
154 - Dumpster or other outside trash receptacle fire	6	5	11	5	7
155 - Outside stationary compactor/compacted trash fire				1	
160 - Special outside fire, other	5	5	2	2	8
161 - Outside storage fire	1				
162 - Outside equipment fire	4	4	1		2
Total	161	147	148	131	114
	-				

^{*}National Fire Incident Reporting System

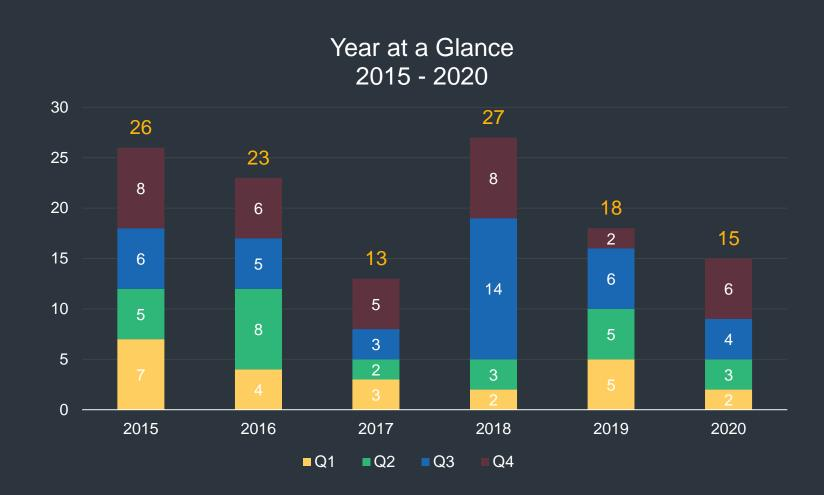






Investigated Structure Fires







Structure Fire: Multi-Family

• Date: 10/20/2020

• Structure Loss: \$31,900

• Value: \$179,235

• Est. Save: \$147,335

Extinguished by fire sprinkler






Structure Fire: Commercial

• Date: 10/31/2020

• Structure Loss: \$2,000

• Value: \$2,764,800

• Est. Save: \$2,762,800





Structure Fire: Single-Family

• Date: 11/3/2020

• Structure Loss: \$20,000

• Value: \$306,000

• Est. Save: \$286,000






Structure Fire: Commercial

• Date: 12/11/2020

• Structure Loss: \$1,500

• Value: \$22,772,400

• Est. Save: \$22,770,900






Structure Fire: Single Family

• Date: 12/30/2020

• Structure Loss: \$1,000

• Value: \$264,000

• Est. Save: \$263,000





Structure Fire: Mobile Home

• Date: 12/30/2020

• Structure Loss: \$15,000

• Value: \$28,000

• Est. Save: \$13,000





Thank You

Any Questions?

